



suzuka.com.my

Photos of the products shown may vary in color due to lighting condition & printing.

We suggest you examine actual product samples before ordering.











ARCHISTRA-E2.2-2412

SUZUKA REPORT OF THE STRAIN OF

EDITION

WALL PANEL SERIES

- · Complies to LEED, **U.S.** Green Building Council Standards.
- Fire Retardant: Fire Rating B1, DIN Standards.

1977





Transform your space with our exquisite Archistra wall panel collection. Crafted using polyurethane, with precision and artistic flair, these panels redefine design, seamlessly blending artistry & architecture.

Choose from a diverse range of patterns, textures, and colors to suit your aesthetic preferences. Whether you seek a contemporary focal point or a timeless elegance, Archistra offers a versatile solution.

Ultra lightweight, hassle free installation and maintenance, these panels effortlessly adds a touch of sophistication and personality to your living spaces.





Features







Finished with Green Coating







Anti-termite



Fire Retardant: Fire Rating B1, DIN Standards.



Easy Installation & DIY Friendly



Can Be Paired Suzuka Coatings.





Complies to **LEED**, U.S. Green Building Council Standards.

ACH-11 series



Coverage (Per box) | Pieces (Per box)
4.32 sqm | 6 pcs

Max. Weight (ACH-1101 - 1105) **1.4 kg** (Per Piece) | **10.0 kg** (Per box)

Max. Weight (ACH-1151-1153) **2.2 kg** (Per Piece) | **15.0 kg** (Per box)











ACH-60 series




ACH-6002



Coverage (Per box) | Pieces (Per box)
3.54 sqm | 4 pcs

Max. Weight
3.1 kg (Per Piece) | 15 kg (Per box)
















ACH-6003

ACH-6004

ACH-6005

ACH-6006

ACH-50 series






Coverage (Per box) | Pieces (Per box)
2.88 sqm | 4 pcs

Max. Weight

2.4 kg (Per Piece) | 11 kg (Per box)









ACH-10 series





Coverage (Per box) | Pieces (Per box)
2.88 sqm | 4 pcs


Max. Weight (ACH-1001 – 1006) **2.2 kg** (Per Piece) | **11.5 kg** (Per box)

Max. Weight (ACH-1051) **3.3 kg** (Per Piece) | **13.3 kg** (Per box)










ACH-20 series



Coverage (Per box) | Pieces (Per box)
2.16 sqm | 3 pcs

Max. Weight (ACH-2001 - 2006) **2.8 kg** (Per Piece) | **11.5 kg** (Per box)

Max. Weight (ACH-2051) **3.9 kg** (Per Piece) | **11.8 kg** (Per box)















ACH-2051







ACH-40 series



on of **ACH-2005** &


Coverage (Per box) | Pieces (Per box)
2.88 sqm | 4 pcs


Max. Weight (ACH-4001 - 4006) **2.0 kg** (Per Piece) | **11.5 kg** (Per box)

* Please allow a ± 5% tolerance for product size, weight and colour.

Max. Weight (ACH-4051) **3.1 kg** (Per Piece) | **13.0 kg** (Per box)








Layout Options



Running Bond



Stacks



Random



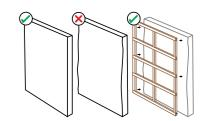
Installation Instructions

Step 1 - Surface Preparation



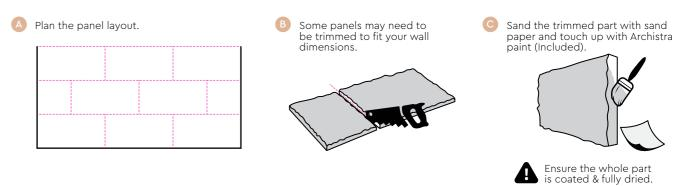
Ensure your wall surface is non-wavy, dry, and solid.

If your surface is too wavy for the panels to be applied in flatly, a wooden frame can be built as a backing for the panels.

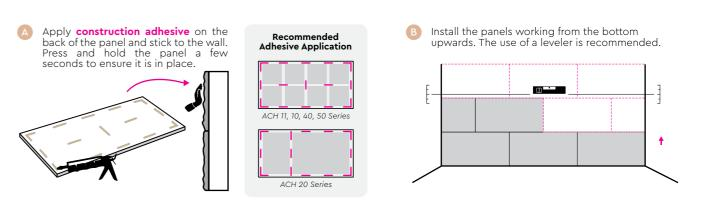



36

Step 2 - Layout Planning



Step 3 - Panel Application







TECHNICAL SPECIFICATIONS

Series		ACH-11	ACH-60	ACH-50
Dimension (cm)		L 120 x W 60 x T 1-2.5	L 150 x W 59 x T 2-5.3	L 120 x W 60 x T 1.5-4.8
Coverage Per Box (sqm)		4.32	3.54	2.88
Pieces Per Box		6	4	4
Weight (kg)				
kg/piece	(ECES) - (01 - 05)	1.4	-	-
kg/piece	(SGC) - (51 - 53)	2.2	-	-
Max. kg/box	(ECES) - (01 - 05)	10.0	-	-
Max. kg/box	(SGC) - (51 - 53)	15.0	- -	-
kg/piece	(SP) - (01 - 06)	-	3.1	2.4
Max. kg/box	(SP) - (01 - 06)	-	15	11

Series	ACH-10	ACH-20	ACH-40
Dimension (cm)	L 120 x W 60 x T 1-4.5	L 120 x W 60 x T 3-9	L 120 x W 60 x T 1-3
Coverage Per Box (sqm)	2.88	2.16	2.88
Pieces Per Box	4	3	4
Weight (kg)			
kg/piece (SP) - (01 - 06)	2.2	2.8	2.0
kg/piece (SGC) - (51)	3.3	3.9	3.1
Max. kg/box (SP) - (01 - 06)	11.5	11.5	11.5
Max. kg/box (SGC) - (51)	13.3	11.8	13.0

- Data of weight presented is the maximum weight for every piece & box respectively.
 Please allow a ± 5% tolerance for panel size, weight and colour.
 Product may vary in colour due to lighting conditions and printing. We suggest you examine product samples before ordering.



Superior primer for concrete, skimmed or masonry surfaces.

This sealer that has good substrate penetration abilities to increase adhesion of product to prevent chalking or peeling off. It has excellent alkaline resistance properties that can prevent efflorescence. It is an ideal base coat for any SUZUKA® or any wall finish products.

Packing Size:

5L

Surface Dry : 1 Hard Dry : 5 Recoating : 5 6.5 - 8.5 m²/l/coat Substrate Temperature: 23°C - 26°C

Suitable for:

- Masonry wall Brickwork
- Plaster
- Skimmed Coat
- Asbestos free substrate
- Extremely good penetration.

Good for new walls and repainting.

- Excellent adhesion.
- Exterior and interior use.
- Applicable with brush, roller or spray gun.

• Prevents skim coat from chalking & peeling off.

• Excellent alkaline resistance to prevent efflorescence.

Nozzle Spray Angle Degree Pressure 65° - 80° **210** psi/150kg/cm²