





AIWAN • MALAYSIA • THAILAND



BRICK & STONE VENEER . TEXTURED PAINT . KASTPANEL . ECES . TEXTURE COATING . PEBBLE STONE COATING

Photos of the products shown in this catalogue may vary in color due to lighting

condition & printing. We suggest you examine actual product samples before ordering.



suzuka.com.my

Suzuka.group | Hotline: +6012-258 7388







EDGE-E1-2306






STONE VENEER COLLECTION





EDITION 1









EG-101



EG-102


Coverage (Per box) **7.2 - 7.7 sqf**

Weight (Per box) **27 kg**

Pieces (Per box) **18 pcs**


*Please allow a +/- 5% tolerance for stone size and colour.

EG-20 series





EG-201



EG-202

Coverage (Per box) 9.2 - 9.7 sqf

Weight (Per box) **27 kg**


Pieces (Per box) 80 pcs

*Please allow a +/- 5% tolerance for stone size and colour.





EG-30 series





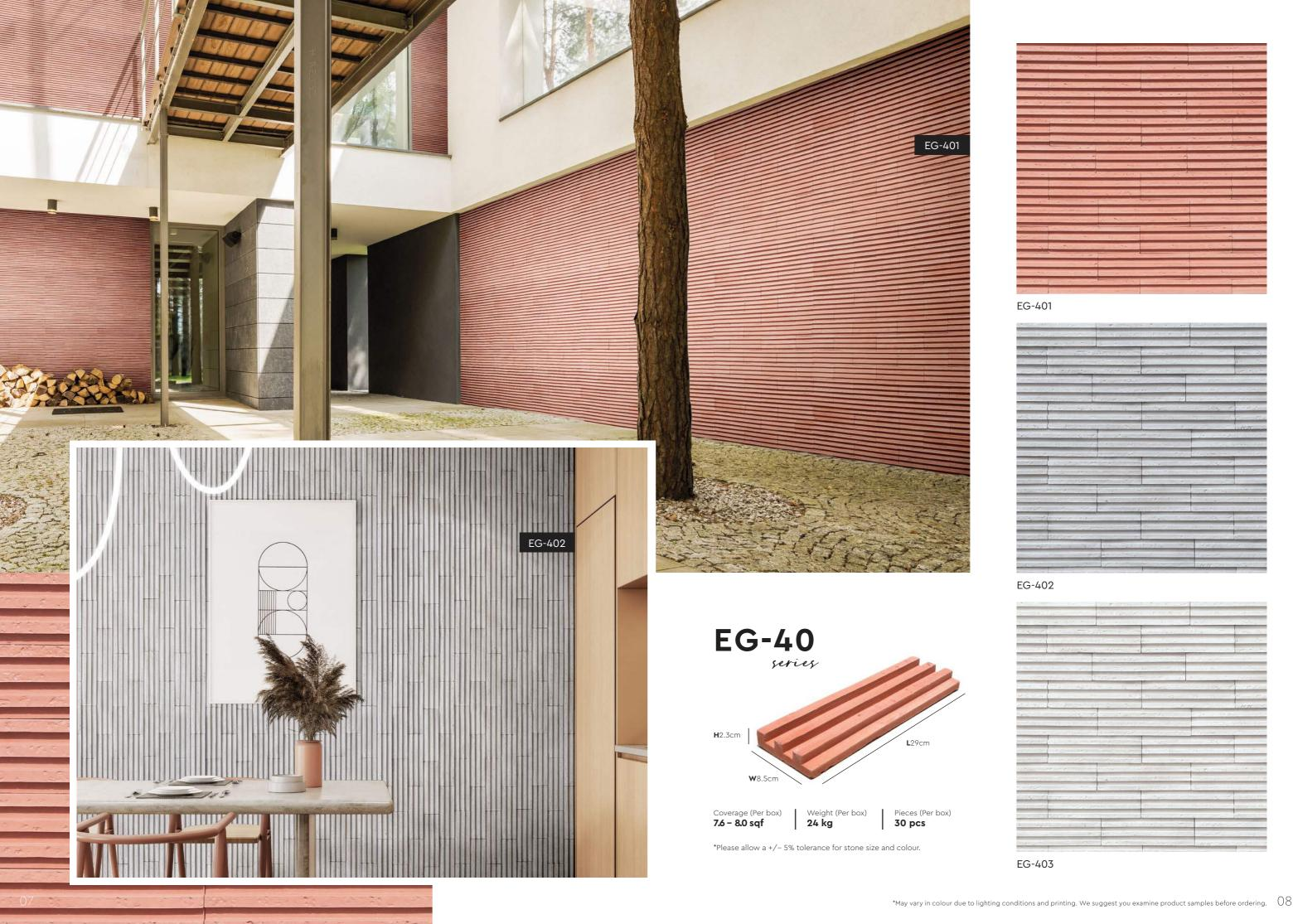
EG-301




EG-302

Coverage (Per box) Pieces (Per box) 8.8 - 9.3 sqf 29 kg 36 pcs


*Please allow a +/- 5% tolerance for stone size and colour.





1 Wall Surface Preparation

Hack uniformly across the wall (using a small axe, drill, or hammer) to create a rough and pitted texture on the surface. Clean the surface to ensure it is free from dirt and dust.



Apply a generous layer of mortar across the wall using the notched edge of a trowel, creating a "combed" surface pattern.

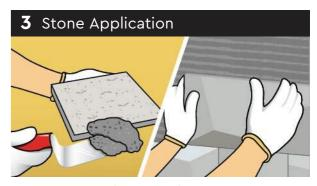


Once the stones are firmly affixed, clean the surface with a dry brush to clear the stones of any dust

INSTALLATION TECHNIQUE



Tools: Axe/Drill, Trowel, Brush, Leveler, Sponge.



• Complete this step starting from the bottom of the wall & moving upwards:
Apply a thick layer of mortar onto the back side of stone. Press and hold the stone firmly onto the mortared wall surface for a few seconds. Repeat this until the section is completed with stones.

Use spacers and leveler if necessary to ensure a level arrangement.



It is recommended to apply a topcoat layer of either SUZUKA® High Gloss or SUZUKA® Natural Stone Care. This helps enhance the protection of SUZUKA® Stone Veneer against dirt, oil, grease, water stains, fungus, mold and weather conditions.

EDGE PACKING DATA

					THE P
Series	EG-10	EG-20	EG-30	EG-40	3
Dimension (cm)	L20 x W20 x H2.3	L30 x W5,W2.5 x H2.3	L40 x W8,W4 x H2.3	L29 x W8.5 x H2.3	MAG
Coverage Per Box (sqf)	7.2 - 7.7	9.2 - 9.7	8.8 - 9.3	7.6 - 8.0	
Weight per Box (kg)	27	27	29	24	F
Pieces Per Box	18	80	36	30	1
Boxes Per Pallet	40	24	24	36	
M³ Per Pallet	1.12	1.34	1.28	1.08	
*Please allow a +/- 5% tolera	ance for stone size and cold	our.			Ka

^{*}May vary in colour due to lighting conditions and printing. We suggest you examine product samples before ordering.

EG-302